

Year 1 Meet the teacher and Learning Journey 2023

**Hassocks Infant School** 

★ Explore ★ Respect ★ Flourish



# Today we will be telling you about...

- Our team
- What you need to bring.
- The timetable and a typical day.
- Learning in Year 1.
- Our learning journey
- Home school communication.
- Phonics and reading
- Dates and arrangements



#### Welcome to Year 1













<u>Ash Class</u> Mr. Jan Mrs. Holden









Apple Class
Mrs. Daniel (M, T, W)
Mr. Everett (W, Th, F)
Mrs. Roxbourgh
Miss. Hammond





#### **PPA** teachers

All teachers are entitled to half a day a week to plan, prepare and assess (PPA time). Year 1 have their PPA on Thursday alternate AM and PM sessions. You may see a different adult on the door on this day.

Our PPA teachers are ...



Mrs. Stedman



Mrs. Nash



Mrs. Soan

Some teachers may have additional time for management or training which will again be covered by one of these teachers where possible.



#### Settling in.

#### <u>Independence</u>

We are really impressed by how children have come in, organised themselves and settled into Year 1. They have been wonderful at coming into school and have adapted to Year 1 amazingly well.















#### **Hassocks Infant School**



# Things to bring in.

#### **Essentials:**

- Book bag
- Water bottle.
- Wellie boots (these will stay in school)
- Waterproof coat
- PE kits
- Hat

Please can everything be named!

Reminder that all toys should stay at home.











#### Timetable.

To begin with our timetable is as closely linked as possible to what the children are familiar with in reception as we want to ensure a smooth transition.

Our curriculum is playful and there are many opportunities for the children to explore their own interests during explore and learn time.

Our week includes adult inputs, task time and opportunities for children to explore and learn independently.

Some inputs they will have are:

- Daily phonics
- Daily reading
- Daily explore and learn
- Daily English and/ or maths focus
- Weekly Jigsaw (PSED)
- PE twice a week
- Weekly music.
- A foundation subject either Science, Art, Geography, History, Computing, RE or DT.



#### PE.

Children have PE twice a week on a Monday and Friday.

Friday's session is led by our lovely PE expert Jenny supported by your child's class teacher.

Monday's session is led by the class teacher, supported by the class TA.

Please remember to send a <u>named</u> PE kit into school.

Autumn 1	Autumn 2	Spring 1	Spring 2	Summer 1	Summer 2
Playground games	Multiskills – skills development	Gymnastics apparatus work	Fitness	Invasion games – game play	Striking and fielding
Throwing and catching	Gymanastics Floorwork	Dance	Sportshall Athletics	Tennis	Athletics



# Library

We will be going to the school library every other week.

Children will have their own library card and be able to borrow a book to bring home and share. They keep it for 2 weeks and then return it.

Tuesday	Wednesday	Thursday
Ash Class	Chestnut Class	Apple Class



#### Phonics.


Our school uses Little Wandle Letters and Sounds Revised as our systematic, synthetic phonics (SSP) programme to teach early reading and spelling.


Children have daily phonics and reading sessions. Each child reads 3 times in school before a book comes home.

At the end of the Year in June all Year 1 children take part in a national assessment called the phonics screening

check.











## What will we be learning.


All our topics are linked to a key text. Over the year we cover these topics. .


Autumn 1	Autumn 2	Spring 1	Spring 2	Summer 1	Summer 2
Into the Woods	Kingdoms, Castles and Crowns	A pirates life for me!	Trains, tracks and tyres	Fins, Wings and Claws	Growing and changing
















# What will we be learning.

All our topics are linked to a key text. In Autumn 1 we will focus on Little Red By Beth Woollvin.






Our Topic is


Into the Woods



#### Autumn term's learning journey.

Each half term a learning overview will be sent home.









## Autumn term's learning journey.





English	<ul><li>Writing simple sentences.</li><li>Using full stops, capital letters and finger spaces.</li></ul>
Maths	<ul> <li>Counting and sorting numbers to 20.</li> <li>Counting on a number line.</li> <li>Addition pairs to 10.</li> </ul>
Science	<ul> <li>Looking at seasonal changes.</li> <li>Identifying common trees.</li> <li>Introducing deciduous and evergreen.</li> </ul>
RE	<ul><li>Investigating creation stories.</li><li>Discussing why we should care for our world.</li></ul>
Art	<ul> <li>Finding out about Henri Rousseau.</li> <li>Practising colour mixing.</li> <li>Painting</li> </ul>
Music	Using body percussion to create beats.
Geography	Understanding our local area.



## Reading at home.

Children will bring home a phonic reading book. We have listened to all the children read and assessed their phonics. Their book will help support them in reviewing the phonics they know and introducing new sounds.

Your child will have read this book in school at least 3 times with an adult. Your job is to celebrate this achievement and listen to them read the book with fluency and expression!

Children will also bring home a book of their choosing from the class book box. These are to share with an adult at home either to read together at bedtime or at another time when you have a quiet calm moment.

Your child will read with an adult every week at least 3 times — this will usually be in a group but may also be individually. We keep records of this in school and will keep you updated with targets and things to practice, when appropriate, through the home reading record.

#### Learning at home and Tapestry.

We like to encourage children to continue their learning at home. We have put together some activities that you can do at home with your child each term. Please post them on tapestry. We will also be sending phonics homework home after half term.

- 1. Go on a woodland walk can you identify any trees? Collect some different leaves and name the tree it comes from or take photos of you on a woodland walk to hare in class.
- 2. Learn a fairy tale to share with the class. You could write it down or learn it to tell to your classmates.
- 3. Who is in your family? Draw round each of their feet. Compare and order them. Can you think of any marvellous maths words to talk about them?
- 4. Collect some Autumn leaves try and recreate the colours by mixing paint.



## Getting in contact: Questions and queries.

We try to be available if you should need to speak with us but bear with us as we often have meetings after school.

- Overview sent home each week and a learning journey each half term this may have the information on you need.
- Ask on the door for day to day information (afternoons are better for this!).
- Email the office <u>office@hassocksis.com</u>
- Use the green home reading books to log any learning you have undertaken at home.
- Open afternoon 19<sup>th</sup> October 3.00 4.00
- Parent teacher consultations at least twice a year. (1<sup>st</sup> and 2<sup>nd</sup> November)

